




# DATASHEET Thermal Protector SYH

## Type series YH











#### **Construction and function**

Switchgear consisting of a mobile and circumferential contact bridge (1), a contact bearing pin (2), a spring snap-in disc (3) and a bimetallic disc (4) which is riveted into one another, undetachable and fixed in a positive lock and self-aligning between the floor of a conductive housing (5) and an insulating ceramic bearing (6) with two integrated stationary contacts (7) as electrodes. At the same time, the switchgear is supported by the spring snap-in disc (3) with the contact bridge (1) acting as a transfer element for electric current which is held between a supporting collar and a circumferential ring. As such, the bimetallic disc (4) underlying it, that is also stuck out from the contact bearing pin (2), can continuously work (exposed) by mechanical loads without the contact pressure defined by the spring snap-in disc (3) diminishing. As soon as the bimetallic disc (4) reaches its rated switching temperature, it effectively springs against the throw force of the spring snap-in disc (3) into its inverted position. The contacts are abruptly opened. The temperature will now fall. The bimetallic disc (4) will only snap back upon reaching a defined reset temperature and the contacts will be abruptly closed again. As the contact bearing pin (2) is appropriately dimensioned, an easy, circular rotation of the circle-shaped contact bridge (1) is enabled with every switch so that transfer resistances remain constantly below the minimum limit after many switch cycles and the long term stability is sustained even under high levels of stress. Through an additional outer connection to the switch housing, the Thermal protectors can be operated in a threephase arrangement. In this case the current flow is interrupted during operation through each phase.

#### **Features:**

Compact design with high pressure stability

For star connection	to use without any relay
Quick response sensitivity	featured by the metal housing and small
	protector mass
Excellent long term performance	due to fine silver contacts. Reproducible switching temperature values due to tempered, mechanically and electrically unstressed bimetallic disc
Very short bounce times	< 1 ms
Instantaneous switching	with always constant contact pressure up to the nominal switching point, resulting in low contact stress
Temperature resistance	by use of high temperature resistant

materials and components

		Type: Three-pole (normally closed) for three phase AC current use in the star po	oint; resets a	utomatically; with epoxy; insulation: Mylar®-Nome
1:1				
1.11	1.1	Nominal switching temperature (NST) in 5 °C increments	S	70 °C - 180 °C
2 2 2		Tolerance (standard)		±10 K
者 著者		Reverse switch temperature (RST)	UL	≥ 35° C (≤ 95° C NST)
MIX		(defined RST is possible at the customer's request)		-50 K ± 15 K (≥ 100° C ≤ 180° C NST
3 33		Installation height		from 7,0 mn
T which	6770	Diameter		10,5 mn
E		Length of the insulation cap		16,0 mn
16,0 mm		Resistance to impregnation *		suitable
SYH 180.10	43	Suitable for installation in protection class		l +
10,5 mm	7.0 mm	Pressure resistance to the switch housing *		1 000
	.,	Standard connection		Lead wire 1,0 mm <sup>2</sup> / AWG1
		Operating voltage range AC		up until 440 V AC
		Rated voltage AC		3x 440 V 50/60 Hz
ффф	ήή	Rated current AC $\cos \varphi = 1.0$ /cycles		2,5 A / 10.000
		Max. switching current AC $\cos \varphi = 1.0$ /cycles		12 A / 3.000
لللبلبا	Щ	High voltage resistance		2,0 k
rtttt		Total bounce time		< 1 m:
<del></del>	###	Contact resistance (according to MIL-STD. R5757)		≤ 50 mΩ
		Vibration resistance at 10 60 Hz		100 m/s <sup>2</sup>
-				
	b			
- u	<b>→</b>	WINDINGS PHASE 1	ه مر	HA SE 2
				NA 3E 2
Installation height h	from 7,0 mm	CONTACTS		TP
Diameter d	10,5 mm		TY	ре ҮН

CONTACT-BRIDGE

### 

16,0 mm

PHASE 3

Trade mark — thermik
Type / version — SYH
NST [°C] . Tolerance [K] — 120.10

Marking example:

More varieties of the type series YH:

Length of the insulation

• CYH – resets automatically; with epoxy; without insulation

www.thermik.de/en/data/CYH

